Wavelength



The following model series have wavelengths of single colour LED as shown in the diagram below:-

-HLBS2

-HBF

-HLBQ2

-HBFS

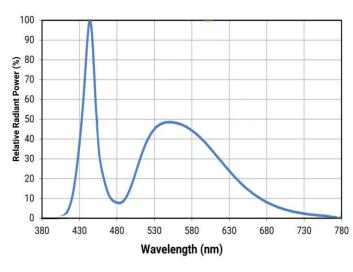
-HDLB

-LSN6

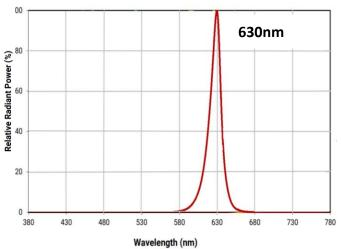
-HDLBQ

-PM2

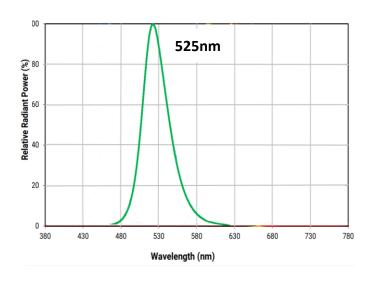
White Colour



Red Colour



Green Colour



Blue Colour

